
System S 18p RAW



Industrial look parallel bandraster

OWAconsult collection

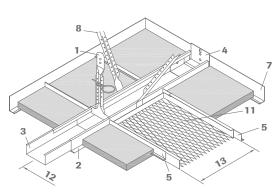


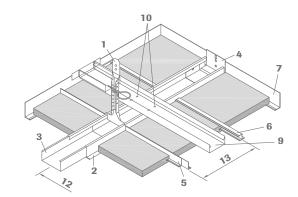
System S 18p RAW | Parallel bandraster, demountable



Installation with diagonal reinforcement:

Installation with CW profiles:

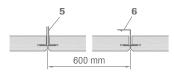




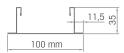
Section:



Cross section:



Section dimension:

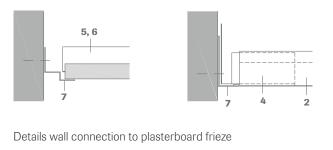


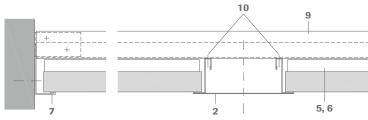
- 1 Nonius hanger no. 79/100, Nonius hanger extension no. 16/... and safety pin no. 76
- 2 Bandraster profile no. 80/100G, colour tone natural grey
- 3 Connector no. 82/100G
- 4 Wall anchor no. 75/100G
- 5 L profile no. 37
- 6 Z profile no. 20, cutting on site
- 7 Wall angle no. 51/20 or shadow wall angle no. 50/22, colour tone natural grey
- 8 Angle brace no. 17/80
- 9 CW profile, conventional
- 10 Screw connection
- 11 Metal tile Mesh colour tone natural grey, frame type E
- 12 Bandraster spacing distance
- 13 Tile support section centres 600 mm

Technical data | Mineral tiles

Dimensions/Designs	RAW grey it. no. 00091101, 1200 x 600 mm, LK 1 - SK 3 RAW concrete it. no. 00091103, 1200 x 600 mm, LK 1 - SK 3 Metal tile Mesh, colour tone natural grey, 1200 x 600 mm, frame type E	
Edge details	Long edge Short edge	
Thickness	20 mm (OWAcoustic premium)	
Reaction to fire	A2-s1,d0 in accordance with EN 13501-1	
Metal suspension	All metal components listed are galvanized steel or natural grey coated galvanized steel respectively, for further details please refer to OWAconsult collection price list	
Suspension depth	100 mm (depending on the existing structural ceiling) for ease of panel removal 130 mm is recommended. If the suspension depth is less than 150 mm the Nonius hanger no. 79/100 has to be shortenend on site.	

Wall connection:

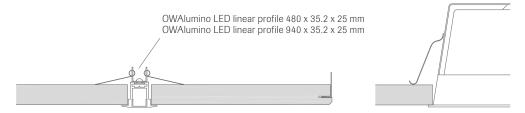




Other wall connection options and installation details can be found in OWA-Installation Guide 9801 e.


Integrated lighting:

OWA can supply compatible light fixtures for this system.



For details on installation of integrated lighting, please refer to brochure 9630 e and installation guide 9801 e.

Installation example:



Material requirements per m²:

No.	Description	Bandraster spacing distance 1280 mm
79/100	Nonius hanger	0.70 pce
17/80	Angle brace	0.70 pce
80/100G	Bandraster profile, natural grey, length 3750 mm	0.78 m
82/100G	Connector	0.21 pce
37	L profile	2.60 pce
51/20	Wall angle, natural grey	Depending on room size and shape
75/100G	Wall anchor	Depending on room size and shape

In case of non-demountable design (Z-profile) of the plates, the number of reinforcement spline must be halved!

Weight per m²:

Tile 20 mm, approx.: 6.0 kg/m²

System description: OWAconstruct System S 18p RAW Bandraster ceiling

Quality requirements for mineral tiles:

OWAcoustic mineral tiles firmly bound with a primer coat on both sides. The tile is free from asbestos. No formaldehyde is added in the manufacturing process of the mineral tiles. The mineral wool used for the manufacture of the tile is bio-soluble. The criteria for non-classification as a carcinogenic substance in accordance with the Chemicals Prohibition Ordinance (Section 1 Appendix, Paragraph 23 biopersistent fibres) are met and guaranteed by the ,RAL seal of approval for mineral wool'. Verification of fitness for use according to EU CPR: CE marking and Declaration of Performance (DoP).

Mineral tiles accordance with EN 13964 and DIN 18177:Air permeability classPM 1Formaldehyde classFH 1Emission of VOCTVOC 1

Installation should be carried out in accordance with the information contained in system leaflet S 18p RAW e and OWA-Installation Guide 9801 e. All components are CE labelled.

Construction parts S 18p RAW:

OWAconstruct bandraster profile no. 80/100G (100 mm wide), visible side natural grey OWAconstruct connector no. 82/100G, galvanised OWAconstruct wall anchor no. 75/100G, galvanised OWAconstruct Z or L profiles, galvanised OWAconstruct wall angle no. 51/20, 50/20 mm, visible side natural grey OWAconstruct nonius hanger no. 79/100, galvanised OWAconstruct nonius hanger extension no. 16/... OWAconstruct safety pin no. 76 OWAconstruct angle brace no. 17/80



Certified Management Systems

Product warranties

The information provided in this leaflet is based on the standards and data available at the time of publication. Any performance, warranties or guarantees provided, expressed or implied, are subject to the exclusive use of OWA components and the installation of those components in accordance with our recommendations. Failure to adhere to these conditions will result in the invalidation of any performance claims, warranties or guarantees and rejection of any liability. OWA reserves the right to make any technical improvements to the products, systems or services without prior notice. **All goods and services are supplied in accordance with our current Terms and Conditions of Sale.** Errors excepted!



The information in this brochure is up-to-date at the time of publication. Errors and mistakes excepted. Please contact our competence team OWAconsult for specific advice. Our experts will be happy to answer your questions under the following contact details: tel: +49 9373 201-444 or e-mail: info@owaconsult.de

Odenwald Faserplattenwerk GmbH Dr.-F.-A.-Freundt-Straße 3 | 63916 Amorbach | Germany tel +49 9373 201-0 | info@owa.de www.owa-ceilings.com Brochure S 18p RAW e