OWAconsult[®] collection

Luminosonic




The acoustic luminaire



Luminosonic

Stylish, bright and easy to install: three plus points that clearly speak in favour of Luminosonic. But the luminaire can do more – it absorbs sound! The intensity with which it does this is determined by the use of the room, the desired surface and the design concept. The use of Luminosonic for the systems S 3 and S 19 Teccor is very simple: insert the luminaire into the ceiling grid, then insert the ceiling tile with the selected surface and the desired absorption value – and you're done. No matter whether a new ceiling is to be installed or an existing one is to be equipped with new, energy-efficient LED luminaires. Not only does Luminosonic adapt, it also maintains the full absorption power of the ceiling!

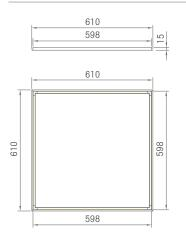


° The luminaire slightly exceeds the UGR value.

Technical data

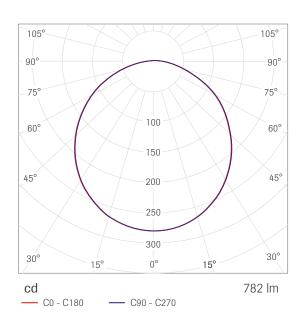
Description	Luminosonic						
OWA-No.	Lumino Sonic						
Part No.	00076669						
Input voltage	220 - 240 V, 50 - 60 Hz, DC						
Power consumption	40 W						
Dimensions approx. (L x W x H)	610 x 610 x 14 mm						
Grid dimensions (L x W)	625 x 625 mm						
Luminous flux	Approx. 3130 lm						
Light colour	4,000 K						
Weight	Approx. 0.4 kg/Stück						
Ambient temperature	-20 °C to +60 °C						
Colour rendering (Ra)	> 80						
Protection class	IP 20						
Safety class	SKI						
Integrated power supply unit	Total height incl. converter: 15 mm, weight 0.25 kg						
Service life	50,000 hours / L70						
Dimming	DALI dimmable						
Absorption α_w/NRC	Depending on the OWAcoustic [®] mineral tile selected. Example Sinfonia: 0.85/0.85						

Drawing



Lighting calculation and light curve

Glare rating a	according	to UGR										
p Ceiling		70	70	50	50	30	70	70	50	50	30	
p Walls		50	30	50	30	30	50	30	50	30	30	
p Floor		20	20	20	20	20	20	20	20	20	20	
Room size		Viewing	direction	at right a	nglee te k	amp avia	Viewing direction parallel to lamp axis					
Х	Y	viewing	unection	arnynra	ngles to a	anip axis	viewing unection parallel to lamp axis					
2H	2H	25.9	27.2	26.2	27.4	27.7	25.9	27.2	26.2	27.4	27.7	
	ЗH	27.7	28.9	28.0	29.1	29.4	27.7	28.9	28.0	29.1	29.4	
	4H	28.3	29.4	28.7	29.7	30.0	28.3	29.4	28.6	29.7	30.0	
	6H	28.7	29.8	29.1	30.1	30.4	28.7	29.8	29.1	30.1	30.4	
	8H	28.9	29.9	29.2	30.2	30.5	28.8	29.8	29.2	30.2	30.5	
	12H	28.9	29.9	29.3	30.2	30.6	28.9	29.9	29.3	30.2	30.5	
4H	2H	26.5	27.6	26.8	27.9	28.2	26.5	27.6	26.8	27.9	28.2	
	ЗH	28.5	29.4	28.8	29.7	30.1	28.4	29.4	28.8	29.7	30.1	
	4H	29.2	30.1	29.6	30.4	30.8	29.2	30.1	29.6	30.4	30.8	
	6H	29.8	30.5	30.2	30.9	31.3	29.8	30.5	30.2	30.9	31.3	
	8H	30.0	30.6	30.4	31.0	31.4	29.9	30.6	30.4	31.0	31.4	
	12H	30.1	30.7	30.5	31.1	31.5	30.0	30.6	30.5	31.1	31.5	
8H	4H	29.5	30.2	30.0	30.6	31.0	29.5	30.2	29.9	30.6	31.0	
	6H	30.2	30.7	30.6	31.2	31.6	30.2	30.7	30.6	31.1	31.6	
	8H	30.4	30.9	30.9	31.3	31.8	30.4	30.9	30.9	31.3	31.8	
	12H	30.6	31.0	31.1	31.4	31.9	30.5	30.9	31.0	31.4	31.9	
12H	4H	29.5	30.1	30.0	30.6	31.0	29.5	30.1	30.0	30.5	31.0	
	6H	30.2	30.7	30.7	31.2	31.6	30.2	30.7	30.7	31.1	31.6	
	8H	30.5	30.9	31.0	31.3	31.8	30.4	30.9	30.9	31.3	31.8	
Variation of the	observer po	osition for	luminaire	e distance	es S							
S = 1.0H				+0.1 / -0.1				+0.1 / -0.1				
S = 1.5H		+0.2 / -0.4				+0.2 / -0.4						
S = 2.0H		+0.4 / -0.7				+0.4 / -0.7						
Standard table		BK06					BK06					
Correction summand			14.2					14.2				
Corrected glare	e indices ba	sed on 78	2 lm total	luminous	s flux							



Detail images







Product warranties

The information provided in this leaflet is based on the standards and data available at the time of publication. Any performance, warranties or guarantees provided, expressed or implied, are subject to the exclusive use of OWA components and the installation of those components in accordance with our recommendations. Failure to adhere to these conditions will result in the invalidation of any performance claims, warranties or guarantees and rejection of any liability. OWA reserves the right to make any technical improvements to the products, systems or services without prior notice. **All goods and services are supplied in accordance with our current Terms and Conditions of Sale.** Errors excepted!





Odenwald Faserplattenwerk GmbH Dr.-F.-A.-Freundt-Straße 3 | 63916 Amorbach | Germany tel +49 93 73.2 01-0 | info@owa.de www.owa-ceilings.com Brochure **1013 e** 121800